




# **Encounter Data**Slide Presentations

2011 Regional IT Technical Assistance





#### **Purpose**

- Understand the collection, submission, and processing of encounter data.
- Identify the phases in the transition to the Encounter Data System (EDS).



#### **Technical Assistance Tools**

- Encounter Data Participant Guide
- Encounter Data Companion Guide
- PowerPoint Slides
- Job Aids
- Q&A Cards
- Evaluation Form





Introduction

#### **Practice Example**



Select your response to this question.

The next location for the Regional IT TA Sessions should be:

- 1. Hawaii
- 2. France
- 3. Switzerland
- 4. All of the above



# Agenda Topics Introduction Overview Submission Reports Compliance Transition to Encounter Data System Question and Answer The session includes two 15 minute breaks and 1:15 minute lunch.

#### **Audience**

- Medicare Advantage (MA)
   Plans
- Medicare Advantage-Prescription Drug Plans (MA-PDs)
- Health Maintenance Organizations (HMOs)
- Special Needs Plans (SNPs)
- Local Preferred Provider Organizations (PPOs)
- Regional PPOs
- Employer Group Health Plans

- Programs for All-Inclusive Care for the Elderly (PACE) Plans
- Cost Plans (1876 Cost HMOs/CMPs and 1833 HCPPs)
- Medical Savings Account Plans
- Private Fee-For-Service Plans
- Religious Fraternal Benefit Plans (RFBs)
- Provider SponsoredOrganizations (PSOs)



#### **Technical Assistance and Support**



**Centers for Medicare & Medicaid** 

www.cms.gov


Customer Service and Support Center (CSSC)

www.csscoperations.com

A. Reddix & Associates (ARDX)

EDS@ardx.net www.tarsc.info





#### **Purpose**

- Provide participants with important terms and key resources.
- Provide participants with implementation schedule information that will provide the foundation for upcoming encounter data training.



2 Overview

#### **Learning Objectives**

- Define common encounter data terminology.
- Demonstrate knowledge in interpreting key components of the encounter data process.
- Interpret the encounter data process implementation schedule.
- Identify encounter data outreach efforts available to organizations.



Overview

#### **Common Processing System Terms**

#### **Encounter Data Specific**

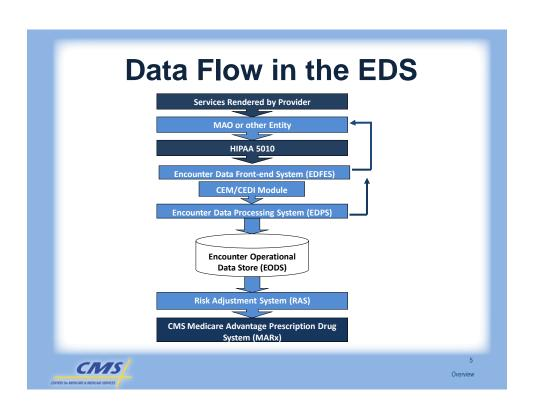
- Encounter Data Front-End System Fiscal Intermediary Shared (EDFES)
  - o COTS EDI Translator
  - o CEM
  - o CEDI
- **Encounter Data Processing** System (EDPS)
- Encounter Data System (EDS)
- **Encounter Operational Data Store** (EODS)
- **Encounter Data Common Working** File (EDCWF)

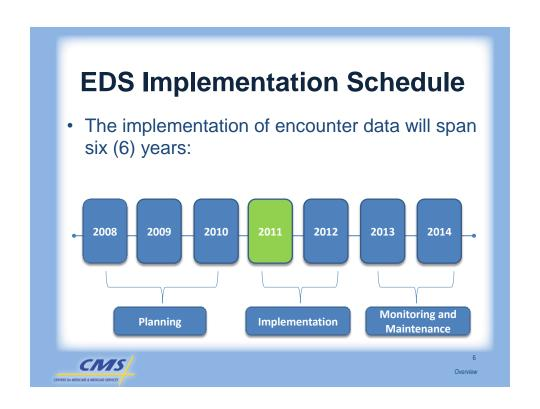
#### **Existing Processing Systems**

- System (FISS)
- Multi-Carrier System (MCS)
- ViPS Medicare System (VMS)



Overview





#### **Milestones**

2008

- IPPS Final Rule clarified CMS' authority to collect encounter data from MAOs and other entities
- CMS obtained support from leadership to develop and implement the system

2009

- Initiate project planning for encounter data and development of Business Process Model
- Synchronization of the EDS with Fee-For-Service (FFS) processing methodology
- Gap analysis for incorporation of the current risk adjustment process with the goals for encounter data implementation

2010

- Completion of Encounter Data Survey of 18 phone interviews of health plans in April
- Established industry outreach program to aid the implementation of encounter data
- Encounter Data National Meeting with 593 attendees in October 2010
- Launched Quarterly Encounter Data Newsletters with information and updates for over 1,800 industry members



Ovon/iou

#### Milestones (Continued)

2011

- Completion of EDFES Pilot Test in March 2011
- Conducted eight (8) Encounter Data Work Groups with a total of 315 attendees
- Conducted three (3) Industry Updates with 609 attendees and one (1) Encounter Data Call with 258 attendees
- Launched the EDS Inbox to provide communication forum for encounter data questions
- Collaborated with AHIP to identify, address, and create solutions
- Will execute EDFES and EDPS Testing and certification in Fall 2011

2012

- Implementation of the EDS on January 3, 2012 for submission and processing of production encounter data
- Roll-out of encounter data return reports
- Update industry on the quality of encounter data collected and timeline for phase out of RAPS

2013

• Update industry on the quality of encounter data collected and enhancements



Overview

verview

### **Encounter Data Implementation Timeline 2011-2012**

EVENT	START DATE	END DATE
Test Case Preparation	March 30, 2011	September 05, 2011
Plans Submit Front-End Test Data	September 06, 2011	October 04, 2011
EDPS Test Case Preparation and Education	October 05, 2011	October 28, 2011
Provide Industry with Encounter Data Analytic and Preliminary Error Reports	October 31, 2011	N/A
Execute EDIPPS and EDPPPS End-to-End Testing/Certification	October 31, 2011	November 30, 2011
EDS Roll-out	January 03, 2012	N/A
Roll-out of additional EDS Reports	March 01, 2012	N/A
Industry Status Update on the Quality of Encounter Data collected and Timeline for Shut Down of RAPS	July 01, 2012	N/A



)verview

#### **DME Implementation Timeline**

EVENT	DATE
MAO and other entity front-end testing of Encounter Data DME CEDI module and EDDPPS begins	February 06, 2012
Roll-out of EDDPPS	May 07, 2012



10 Overview

#### **Training and Support**

INITIATIVE	DESCRIPTION
Customer Service & Support Center	Toll free help line (1-877-534-2772) available Monday – Friday 8 A.M. EST – 7 P.M. EST
www.csscoperations.com	CSSC website is the gateway to EDS for information, resources, and training information.
Work Groups and Industry Updates	Conducted as announced to provide information regarding the progress of and updates for encounter data implementation. Register at <a href="www.tarsc.info">www.tarsc.info</a> .
www.tarsc.info	Website for encounter data training, work groups, locations, online registration, and encounter data FAQs.
eds@ardx.net	Method for submitting encounter data policy and operational questions during implementation.



11 Overviev

#### **Summary**

- Defined common encounter data terminology.
- Provided key components of the encounter data process.
- Interpreted the encounter data process implementation schedule.
- Identified encounter data outreach efforts available to organizations.



12 Verview

#### **Evaluation**

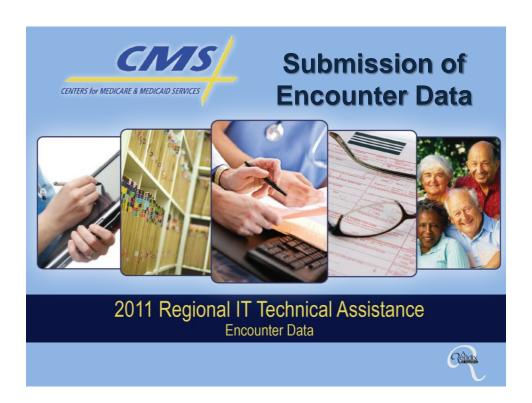


Please take a moment to complete the evaluation form for the Overview module.

Your Feedback is Important! Thank you!



13 anview



#### **Purpose**

 Provide data collection and submission principles for encounter data in accordance with CMS requirements.



2 Ibmission

#### **Learning Objectives**

- Describe acceptable sources of data.
- Understand the submission process requirements, connectivity options, and EDS file layout.
- Apply HIPAA transaction standards for purposes of encounter data collection.
- Describe risk adjustment filtering logic.

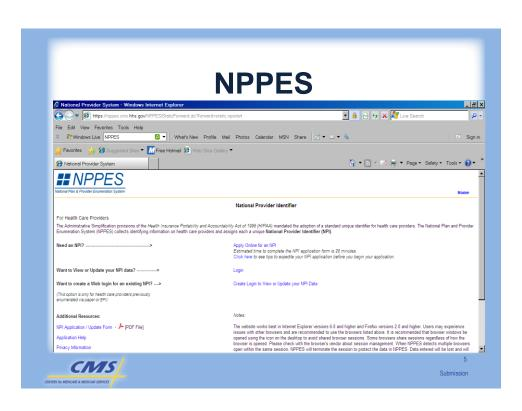


3 Submission

#### **Sources of Encounter Data**

- Encounter data must be collected from these sources:
  - o Facility/Institution
  - Professional/Physician Supplier Services
  - o DME Supplier
- Encounter data requires the use of a valid NPI.





#### **Inpatient Institutional**

ENCOUNTER DATA FACILITY SERVICE	ТОВ
Inpatient Hospital	11X
Inpatient Rehabilitation Facility	11X
Inpatient Psychiatric Facility	11X
Long-Term Care Hospital	11X
Skilled Nursing Facility Inpatient/Swing Bed	18X, 21X
Critical Access Hospital Inpatient/Swing Bed	11X, 18X
Home Health Facility	32X, 33X



#### **Outpatient Institutional Facility**

ENCOUNTER DATA FACILITY SERVICE	ТОВ
Outpatient Hospital	12X, 13X, 14X
Skilled Nursing Facility Outpatient	22X, 23X
Hospice	81X, 82X
Community Mental Health Center	76X
Home Health Facility	34X
End-Stage Renal Disease Facility	72X
Critical Access Hospital Outpatient	85X
Rural Health Clinic	71X
Federally Qualified Health Center	77X
Outpatient Rehabilitation Facility (CORF/ORF)	74X, 75X
Ambulance	12X, 13X, 22X, 23X, 83X, 85X
Institutional Clinical Laboratory	14X



Submission

## Professional/Physician Supplier Services

- MAOs and Third Party submitters must collect data from these Professional sources of data:
  - Ambulatory Surgical Centers (ASC)
  - o Ambulance
  - o Clinical Laboratory Non-Inpatient
  - o Physicians/Professionals
  - o Durable Medical Equipment (DME)
  - o Durable Medical Equipment Supplier



#### Places of Service (POS)

POS Code	POS Name	POS Definitions
01	Pharmacy	Facility or location where drugs/medically related items/services are sold, dispensed, or provided directly to patients.
03	School	Facility whose primary purpose is education.
04	Homeless Shelter	Facility or location whose primary purpose is to provide temporary housing to homeless individuals.
05	Indian Health Service Free-standing Facility	Facility or location, owned/operated by Indian Health Service, providing diagnostic, therapeutic, and rehabilitation services to American Indians and Alaska Natives, not requiring hospitalization.

\*Note: This is not an all inclusive list.



Submission

#### Type of Service (TOS)

TOS Indicator	Descriptor
0	Whole Blood
1	Medical Care
2	Surgery
3	Consultation
4	Diagnostic Radiology
5	Diagnostic Laboratory
6	Therapeutic Radiology

\*Note: This is not an all inclusive list.



10 Ibmission

#### **Dental and Vision**

Dental Data	Vision Data
Submitted on the 837-I and 837-P as necessary.	<ul> <li>Submitted on the 837-I or 837-P as necessary.</li> </ul>
All claims meeting the definition of a covered dental service will be priced and stored in the EODS.	<ul> <li>Medicare acceptable vision data will not be priced, but will be stored so EODS can obtain a true picture of MAO's beneficiaries.</li> </ul>
Non-covered services will be collected on the 837-I or 837-P and stored in the EODS, but will not be priced.	

#### **Dental Data Example**

 Mrs. Smith is admitted into Hope Hospital. While she's in the hospital, she undergoes jaw reconstruction surgery. Hope Hospital submits the claim to Live Well Health Plan.

**Question:** How should Live Well Health Plan submit the dental data to the EDS for processing?

- 1. Submit an 837-I
- 2. Submit an 837-P
- 3. Not acceptable for Encounter Data



12

#### **Vision Example**

 Mrs. Smith underwent cataract surgery and purchased glasses from Dr. Jones. She chooses to purchase the deluxe frame, which is only partially covered by Medicare. Dr. Jones submits the claim to Live Well Health Plan, which identifies the Medicare allowable coverage as well as Mrs. Smith's out-of-pocket expenses for the upgrade to the deluxe frame.

Question: How should this vision service be submitted to EDS?

- 1. Submit an 837I
- 2. Submit an 837P
- 3. Not acceptable for Encounter Data



13 Ibmission

# Submission of DME Provider and Supplier Data

	*DME Provider Data	*DME Supplier Data
Description	DME service incident to a service from a provider.	DME service submitted by a provider considered a supplier for DMEPOS billing.
Translator Module	СЕМ	CEDI
Processing System	EDIPPS or EDPPPS	EDDPPS

<sup>\*</sup> DME provider and DME supplier data are submitted on separate 837-P files.



#### **DME Example**

 Jane needs knee surgery. Dr. Waters provides Jane with crutches prior to the surgery so they will be available following surgery.

Question: How should this DME service be submitted to EDS?

- 1. Submit an 837-I
- 2. Submit an 837-P
- 3. Not acceptable for Encounter Data



15 Submission

#### **DME Example**

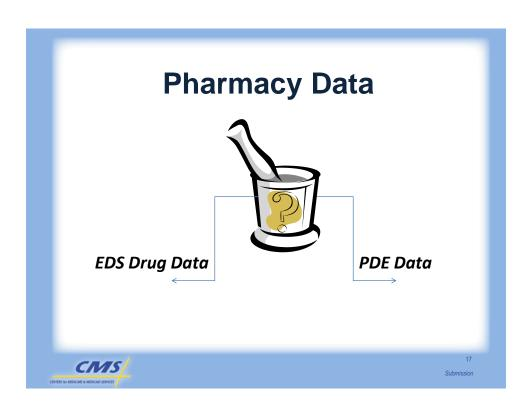
 Sally went to MedStore (an approved DME supplier) and purchased a wheelchair on May 27, 2012, which was a Medicare covered service. MedStore sent a claim to HappyHeart Plan (for which Sally is a beneficiary). HappyHeart adjudicates the claim and sends it for encounter data processing.

**Question**: How should this DME supplier service be submitted to EDS?

- 1.Submit an 837-I
- 2. Submit an 837-P
- 3. Not acceptable for EDS



16



#### **EDS Drug Data**

- Part A
  - Medicare bundled payment made to hospitals and SNFs generally cover all drugs provided during an inpatient stay.
- Part B
  - Most outpatient prescription drugs are not covered under Part B.
  - There are five major categories of drugs that are covered:
    - Physicians and drugs typically provided in physicians' offices.
    - Pharmacy suppliers and drugs administered through DME such as respiratory drugs given through a nebulizer.
    - Drugs billed by pharmacy suppliers and self-administered by the patient.
    - Separately billable drugs provided in Hospital Outpatient Departments.
    - Separately billable ESRD drugs such as erythropoietin (EPO).



....

#### **Prescription Drug Event Data**

- PDE data is a summary record submitted to CMS every time a beneficiary fills a prescription under Medicare Part D.
- PDE data should not be submitted to the EDS for processing.
- Only Part A and Part B drugs should be submitted to the EDS.



19 Submissio

#### **Overlapping EDS and PDE Data**

Drug Type	EDS DRUG DATA	PDE Data
Oral Anticancer and Antiemetic Drugs	If associated with cancer treatment.	May cover in all other circumstances.
Vaccinations	<ul> <li>Influenza and pneumonia for all beneficiaries and Hepatitis B for medium and high risk beneficiaries.</li> <li>Other immunizations only if beneficiary exposed to relevant disease.</li> </ul>	Required to provide coverage for many other vaccinations.
Insulin	If dispensed by a pump.	If injected with syringe.
Inhalants	Drugs dispensed through nebulizers.	Metered Dose Inhalers (MDIs).



#### **Pharmacy Data Example**

 On May 20, 2012, Mrs. Smith is given insulin by a pump by Dr. Jones. Dr. Jones submits the data to New Day Plan.

Question: How should this data be submitted to EDS?

- 1. Submit an 837-I
- 2. Submit an 837-P
- 3. Not acceptable for Encounter Data



21 Ibmission

#### **Getting Started**

#### **All MAOs must:**

- Enroll to submit encounter data.
- Complete encounter data testing requirements.



22

#### **Submitter Requirements**

#### All submitters must complete:

- An EDI Agreement.
- The Encounter Data Online Submitter Application.
- · Additional forms.



23

#### **Front-End System Testing**

- Submission Requirements:
  - o Daily submission cut-off time of 5:00 P.M. EST.
  - Submissions must include 50-100 encounters per transmission file.
  - One (1) institutional and one (1) professional test file must be submitted.
  - Mix of facility, professional, and DME required.
  - Acknowledgement reports will be provided within 24 hours of submission.



24

#### **End-to-End Testing**

- Submission Requirements:
  - Submissions must include 50-100 encounters per transmission file.
  - Mix of facility, professional, DME provider, chart review, and adjustment encounters required.



25

#### Certification

- Complete end-to-end testing.
- Receive 90% acceptance rate on file.
- Certification email delivered within 2 business days.

NOTE: Submitter level certifications



26 omission

#### Connectivity

There are 3 connectivity application options:

- Gentran
- Network Data Mover (NDM)
- File Transfer Protocol (FTP)





27

#### **Submission of Production Data**

- Effective January 2012, submitters will be expected to submit 837-I and 837-P encounters according to CMS guidelines.
- Encounter data must be submitted within 13 months of the claims' dates of service.



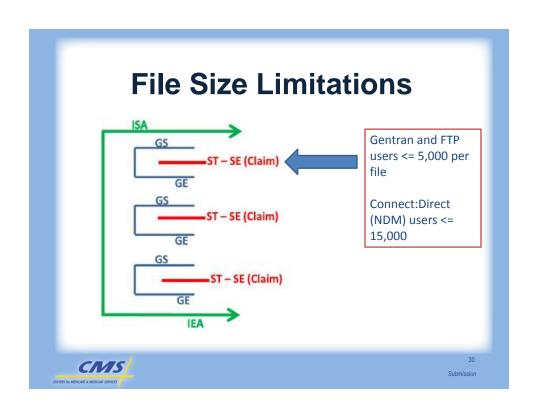


\_\_:\_-:

# Submission Frequency

MINIMUM SUBMISSION
FREQUENCY
Weekly
Bi-weekly
Monthly





#### **Adjudicated Claims**

TERM	ACCEPTABLE FOR EDS?
Accepted	YES
Denied	YES
Pending	NO
Rejected	NO

CMS wants finalized claims that have adjudicated in the MAO or other entity's claims processing system. In a capitated arrangement, this is still considered a finalized claim.



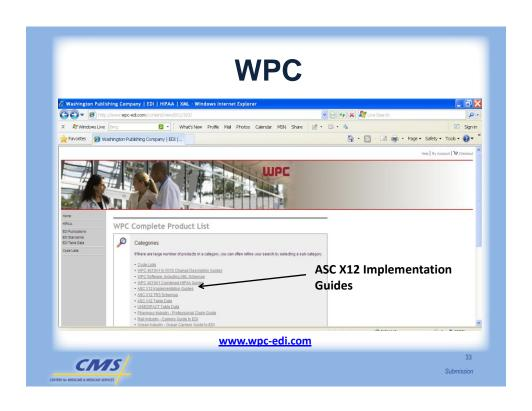
31 mission

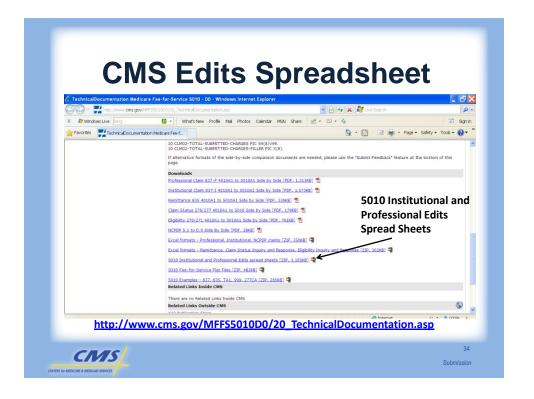
#### **File Structure**

- Encounter data must be submitted to the EDS on the ANSI 837X V5010 format.
- Helpful Resources:
  - WPC Website
  - o CMS Edits Spreadsheet
- Roles



32 omission

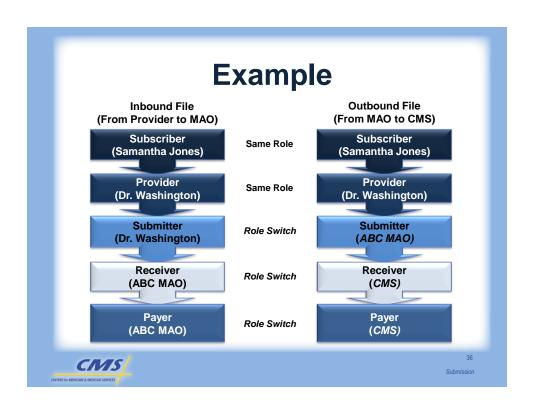


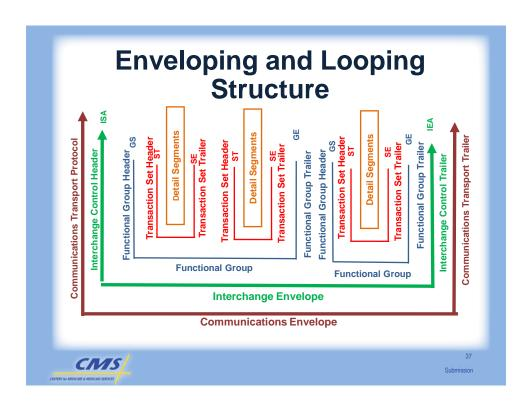


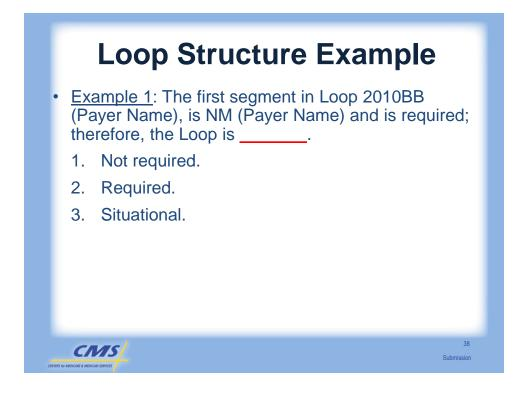
#### **Roles**

- There are a variety of roles during encounter data processing.
- Reformats must be made from the inbound to the outbound 5010 X12 837-I or 837-P file.
- For the outbound file, MAOs are considered the Submitter:
  - Loop ID-2000A = MAO Information.
  - Loop ID-2010BB (Payer Information) = CMS.









#### **Loop Structure Example**

- Example 2: The first segment in Loop 2000C
   (Patient Hierarchical Level) is HL (Patient
   Hierarchical Level) and is situational. It is
   populated only if the patient is different from the
   subscriber; therefore, the entire Loop 2000C is
   a
  - 1. Situational loop.
  - 2. Required loop.
  - 3. Not used.



39 Ibmission

#### **Loop Structure Example**

- Example 3: Loop 2300, segment HI (Admitting Diagnosis) is a situational field. If Loop 2300, segment HI is used, THEN HI01-1 and HI01-2
   \_\_\_\_\_, as these are required data elements within the situational segment.
- 1. must not be used
- 2. may be used
- 3. must be used



40 Ibmission

#### **Claim Submission Layout**

- WPC loops categorized into three levels:
  - Header
  - o Detail
  - Trailer



41 ubmission

#### ISA – IEA

_	ANSI TELD	NAME	EDS DESCRIPTION	USAGE
IS	A01	Interchange Control Header	Identifies the type of information in ISA02	R
IS	A02	Authorization Information	Information used for additional identification or authorization of the Interchange sender	R
IS	6A03	Security Information Qualifier	Identifies the type of information in ISA04	R
IS	A04	Security Information	Information used to identify the security information about the Interchange sender	R
IS	A05	Interchange ID Qualifier	"ZZ"	R
IS	A06	Interchange Sender ID	MAO or Third Party Submitter ID (EN followed by Contract ID	R

\*Note: this is not an all-inclusive list.



#### GS - GE NAME **EDS DESCRIPTION** USAGE **ANSI FIELD GS01** Functional R Two (2) character Functional Identifier Code **Identifier Code** assigned to each transaction set. **GS02** Application MAO or Third Party Submitter ID (EN followed by R Sender's Code Contract ID) CMS Payer ID: **GS03** Application R Receiver's Code 80881 - Institutional 80882 - Professional **CCYYMMDD** format R **GS04** Date **GS05** Time **HHMMSS** format R **GS06 Group Control** Must be identical to the control number in GE02 R Number **GS07** Responsible X - Accredited Standards Committee X12 R Agency Code **GS08** Version/Release/ Transaction Version: R • 005010X223A2 - Institutional Identifier Code 005010X222A1 - Professional **GE01** # of Transaction R Total number of transaction sets included Sets Included GE02 Group Control # Must be identical to the control number in GS06 R CMS

#### ST - SE **ANSI** NAME **EDS DESCRIPTION** USAGE **FIELD** Transaction Set Identifier R **ST01** 837 Code **ST02 Transaction Set Control** Must be identical to SE02 R Number Implementation Transaction Version: R **ST03** Convention Reference 005010X223A2 -Institutional 005010X222A1 -Professional **SE01** Number of Included R Must contain the actual Segments number of segments within the ST-SE **SE02** Transaction Set Control R Must be identical to ST02 Number CMS

#### **Duplicates and Duplicate Logic**

- Duplicate checking will occur at the:
  - o File Level based on hash totals.
  - Claim Level based on demographic and specific claims data elements.



4! Submissio

#### File Level Example

- On July 6, 2012, a submitted ISA IEA interchange has a hash total of 800,000.
- On August 10, 2012, another ISA IEA interchange is submitted with the exact same hash total of 800,000. Is this a duplicate?



#### **Claim Level**

- An encounter will be rejected as a duplicate if the following values match in the EODS\*:
  - o Beneficiary Demographic (HIC number, name)
  - Date of Service
  - o Rendering Provider NPI
  - Procedure code
  - Place of Service (Professional only)
  - Type of Bill (Institutional only)
  - \* This is a draft of the duplicate claim logic



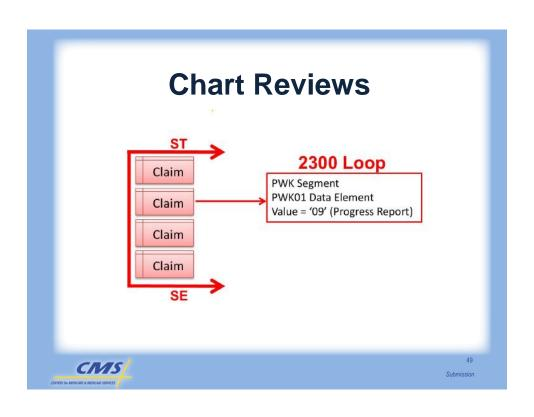
4 i Submissio

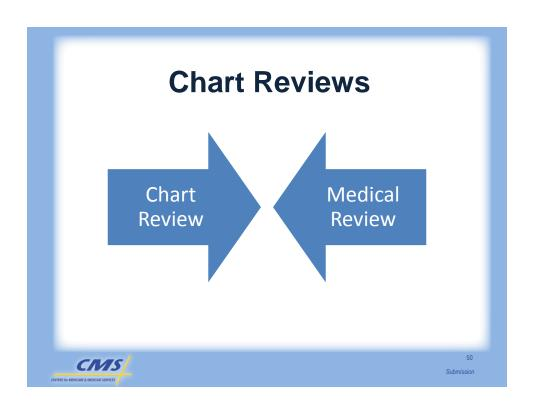
#### **Claim Level - Continued**

Are there other values that should be added to the claim level duplicate check?

- 1. Modifier Codes
- 2. Payer Paid Amounts
- 3. Others







## Linking Chart Review Data to an Original Encounter

Submitters must link chart review data submissions to the original encounter utilizing the ICN from the 277CA





5° Submissio

## Timing of Chart Review Data Submissions

Chart reviews must be submitted within 25 months of the beginning of the data collection period.



52 omission

#### **Interim Claims**

- Interim claims may be submitted with the following values in the Claim Frequency Type Code, Loop 2300, CLM05-3:
  - o "2"=Interim Bill First Claim
  - o "3"=Interim Bill Continuous Claim
  - o "4"=Interim Bill Last Claim



53

#### **Amount Fields**

- Claim amount fields on the 837-I or 837-P must balance at the:
  - o Claim level
  - Service line level



5 Submissio

#### **Claim Paid Amounts**

- Total claim paid amounts must balance to:
  - The paid amounts on SV2 (Institutional)
  - SV1 (Professional)
  - LESS any adjustments at the claim level reported in Loop 2320 and 2430



55 omission

## **Claim Paid Amounts Example**

- A claim has the following line level payments:
  - o Line 1 Charge \$80.00 (SV101 or SV201)
  - o Line 1 Payment \$70.00 (SVD2)
  - o Line 2 Charge \$20.00 (SV101 or SV201)
  - o Line 2 Payment \$15.00 (SVD2)
- Paid amounts are populated at the line level



56 hmission

### **Atypical Providers**

- Providers who are not considered health care providers and do not provide health care services.
- Examples:
  - Non-emergency transportation providers
  - Personal Care Attendants
  - Building Contractors
  - Language Interpreters



51 Submissio

## **Atypical Providers (cont.)**

- All entities that do not meet the HIPAA definition of "health care provider" per the Code of Federal Regulations (45 CFR 160.103) are ineligible to obtain an NPI.
- If the entity or individual meets the definition of Health care provider, then they are <u>eligible</u> for an NPI.



#### **Default NPI**

- CMS is currently developing editing logic for submission of encounter data from atypical provider types.
- Atypical providers will be issued a default NPI for encounter data submission.
  - o Payer ID 80881 (Institutional) 777777773
  - o Payer ID 80882 (Professional) 8888888889



59

## **Submitting Data from Capitated Providers**

- Capitated and staff model arrangements must populate and submit valid CPT codes on 5010.
- "0.00" should be populated in amount fields where no amount information is available.
- Capitated claims submitted with "0.00" in the amount fields will be priced according to 100% of the Medicare allowable amount.



#### **Flagging Capitated Encounters**

To indicate the encounter data submission is from a capitated provider, MAOs and other entities must...

 Populate Loop ID-2400, segment CN1, data element CN101 with a value of "05" for each capitated service line if there is a mix of capitated and non-capitated service lines (for professional only).



ubmission

## **Examples**

- MetroPlan has a capitated arrangement with Dr. Smith. All service lines of the encounter are capitated. In order for MetroPlan to submit Dr. Smith's claim to EDS, the plan must submit a file using Loop 2400 for each service line, data element CN101 and enter a value of
- MetroPlan will populate "0.00" in CLM02.
  - 1. "MetroPlan" 2. "C-05" 3. "05"



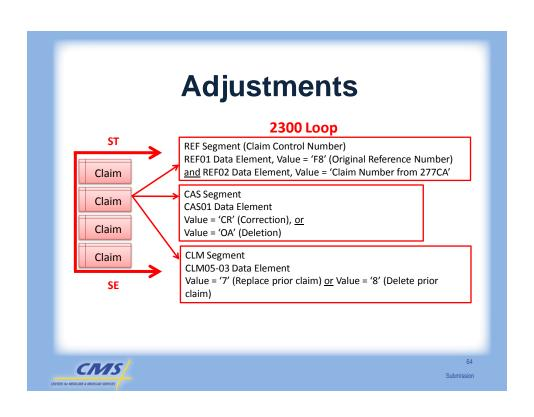
## **Special Considerations** for Cost Plans

- The Social Security Act (the Act) stipulates that cost plans are required to submit encounter data.
- CMS required Cost Plans to submit diagnostic data for dates of service after July 1, 2004.





Submissio



# **EDS Repurposed Adjustment Values**

L	.OOP	DATA ELEMENT	VALUE	X12 5010 STANDARD	EDS USAGE
2	320	CAS01	CR	Correction and Reversals	Correction
2	320	CAS01	ОА	Other Adjustment	Deletion



Submission

#### **Deletions**

- Loop 2320, segment CAS, data element CAS01=OA (Deletion) allows deletion of previously submitted encounter data.
- A deletion indicator ('OA') is submitted to delete an entire claim.



C..h...i...i...



### **Deletion Example**

 Urban Care Plan determines that they mistakenly sent a claim that was not adjudicated.

In order delete the entire claim, the plan will:

- 1. Submit an 837 claim using F8 in the 2300 along with "OA" in the CAS segment and a value of "8" in the CLM05-03 element
- 2. Call the 1-800-helpline.
- 3. Hit the delete button.



67 uhmission

#### Correction

- Loop 2320, segment CAS, data element CAS01
   = CR (Correction) overwrites submitted encounter and replaces previously submitted data.
- An adjustment indicator ('CR') within CAS segment can only be used within 2300 level loop.
- Line level corrections (2400 level loop) cannot be processed for encounter data purposes.



b8 hmission

## **Adjustments**

Happy Health Plan submits encounter A and receives an ICN. They determine that encounter A needs to be replaced, so they submit an adjustment to replace encounter A with encounter B, using the ICN of encounter A. Happy Health Plan receives the ICN for encounter B. Happy Health Plan determines they need to adjust encounter B. Using the ICN of encounter B, Happy Health Plan submits an adjustment, which replaces encounter B with encounter C. Which of the encounters shows the final picture?

- 1. Encounter A
- 2. Encounter B
- 3. Encounter C



......

## **Encounter Data Pricing**

- Pricing occurs in EDPS sub-systems and includes:
  - Institutional (EDIPPS)
  - Professional (EDPPPS)
  - ODME (EDDPPS)



...:..

## **Filtering Logic**

- Submitters are responsible for submitting data from all data sources to the EDS.
- Acceptable risk adjustment sources will be used to calculate the risk score in the risk adjustment payment.
- Filtering process will be applied to identify the data that used to calculate the risk score.



71 Submissio

## **Institutional Filtering Logic**

- For institutional services, the filtering logic is based on TOB.
- Refer to Table 2E1 in the Participant Guide.



## **Professional Filtering Logic**

 For professional services, the filtering logic is based on the NPI, and specialty code indicator.

Encounter Data Service	Specialty Code	Crosswalk to Risk Adjustment Source of Data	Payment in Risk Adjustment	Translator Processing	Encounter Data Processing System	Pricing
General Practitioner	01	**See Acceptable Physician Specialty List	Yes	CEM	EDPPPS	MPFS



73

## Acceptable Physician Specialties

- Professional data requires a face-to-face visit with professionals listed on the CMS specialty list.
- All professional data must be submitted to EDS.
- Only those acceptable physician specialties will be used for risk adjustment payment determination.



### **Summary**

- · Described acceptable sources of data.
- Explained the submission process requirements, connectivity options, and EDS file layout.
- Applied HIPAA transaction standards for purposes of encounter data collection.
- Identified risk adjustment filtering logic.



75 ubmission


## **Evaluation**



Please take a moment to complete the evaluation form for the Submission of Encounter Data module.

Your Feedback is Important! Thank you!





## **Purpose**

- Introduce participants to the Encounter Data Front-End System (EDFES) acknowledgment reports.
- Provide insight on the appropriate use of the reports to manage data submission and error resolution processes.

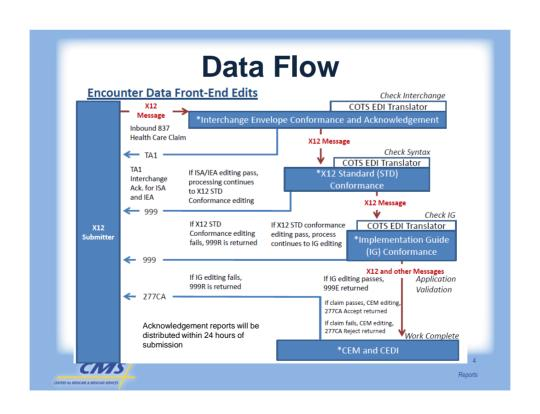


2 enorts

## **Learning Objectives**

- Interpret EDFES acknowledgement reports.
- Describe the Encounter Data System (EDS) error codes.
- Identify Common Edits and Enhancement Modules (CEM) edits applied within EDS.





## **Naming Convention**

CONNECTIVITY METHOD	TESTING NAMING CONVENTION	PRODUCTION NAMING CONVENTION
GENTRAN	GUID.RACF.EDS.FREQ.CCCCC. FUTURE.T	GUID.RACF.EDS.FREQ.CCCCC. FUTURE.P
NDM	MAB.PROD.NDM.EDST.TEST. ENXXXXX (+1)	MAB.PROD.NDM.EDST.PROD. ENXXXXX(+1)
FTP	User Defined	User Defined



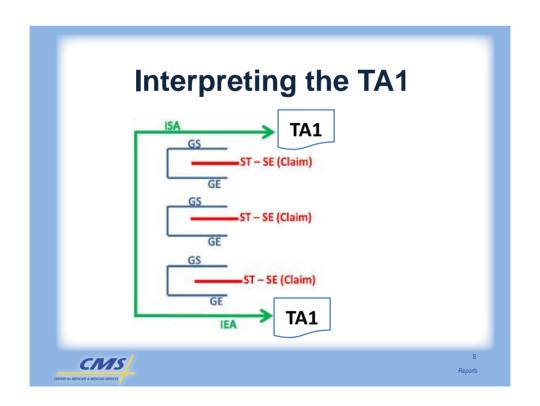
enorts

### **TA1 Acknowledgement Report**

- Data submitted through EDFES is received following submission.
- Interchange rejected.
- Acknowledges status of submission.



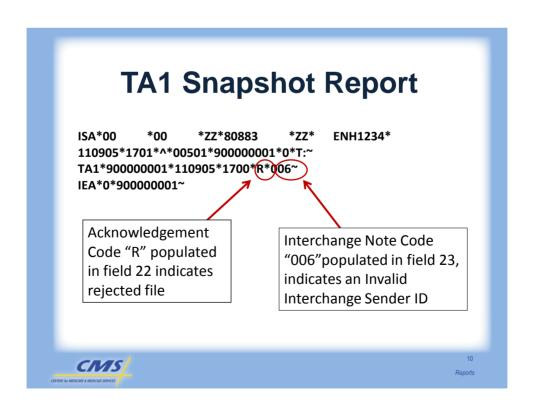


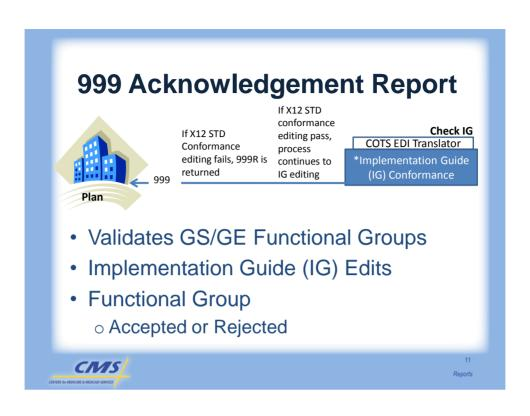


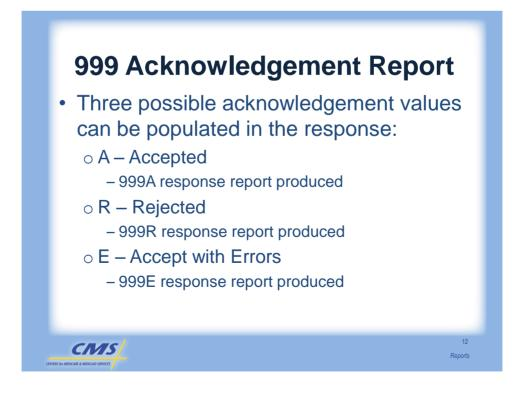
#### **Scenario**

Apple Health Plan received a TA1 acknowledgement indicating the interchange was rejected due to an Invalid Interchange ID for the Sender. The TA104 data element indicates the interchange was rejected, as shown by an "R." The TA105 data element indicates an interchange note code of "006," which means the interchange was rejected due to an Invalid Interchange Sender ID.





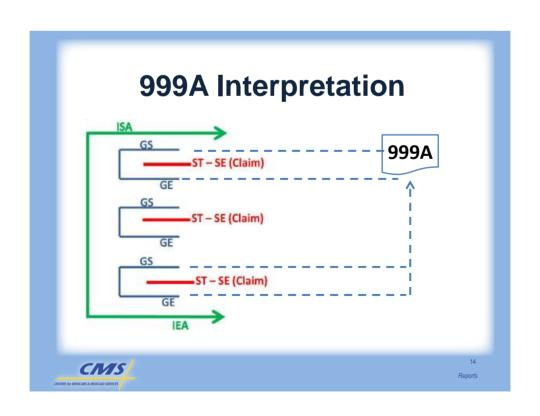


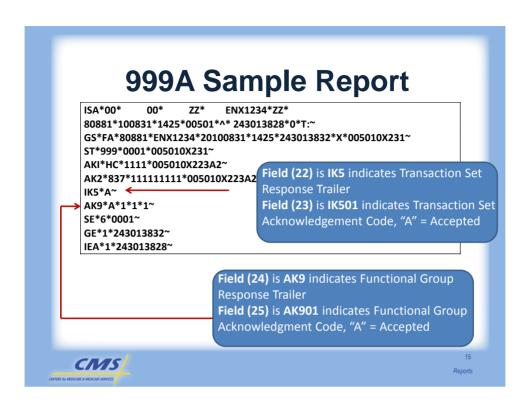


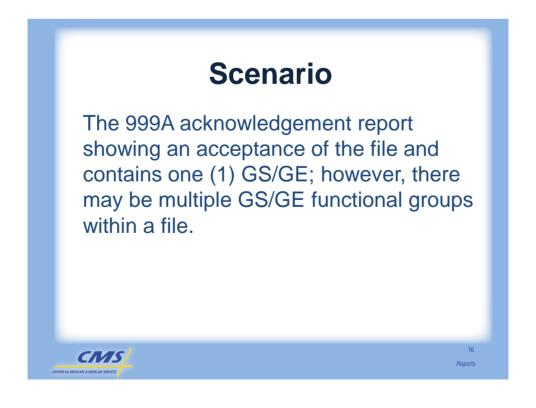
#### 999A Acknowledgement Report

- Functional Groups accepted.
- No further action required, processing continues to Common Edits and Enhancement Module (CEM).
- No associated note or error code present.





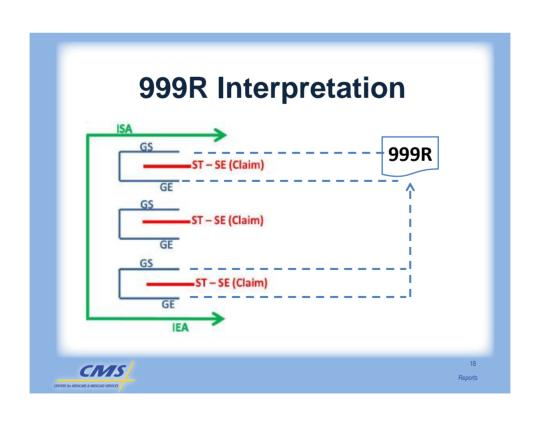




#### 999R Acknowledgement Report

- Reflect errors on functional group level.
- X12 functional group to be rejected.
- · Correct and resubmit.
- · Fields:
  - IK5 Transaction Set Response Trailer
  - AK9 Functional Group Response Trailer

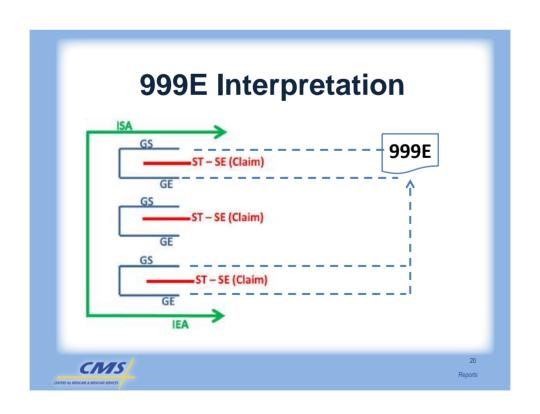




#### 999E Acknowledgement Report

- Reflects that the translator recognized an error, but the error is not significant to cause file rejection.
- X12 functional group accepted with nonsyntactical errors and forwarded for processing.

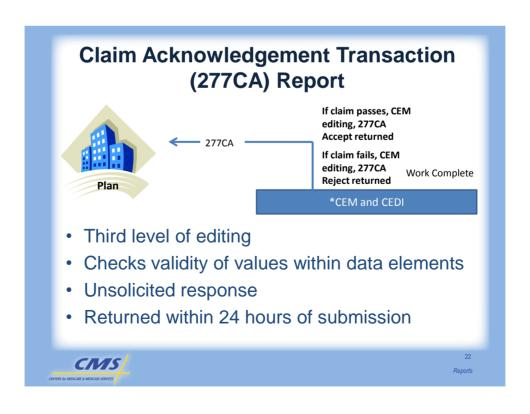




#### **Scenario**

Mercy Health Plan submits an interchange file to the EDS and receives a 999E report indicating the transactions were accepted with errors. Mercy Health Plan populated the 837-I with NM107 data element (Name Suffix, WPC data element location 1039), with JUNIOR. The 999E report notifies Mercy Health Plan that there was a data element in error, specifically that there was an invalid character in data element NM107.

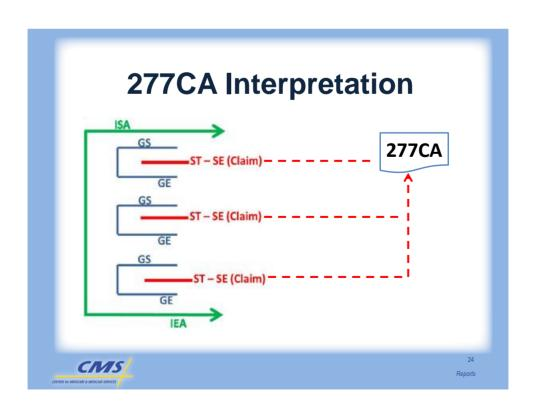




## **277CA Acknowledgement**

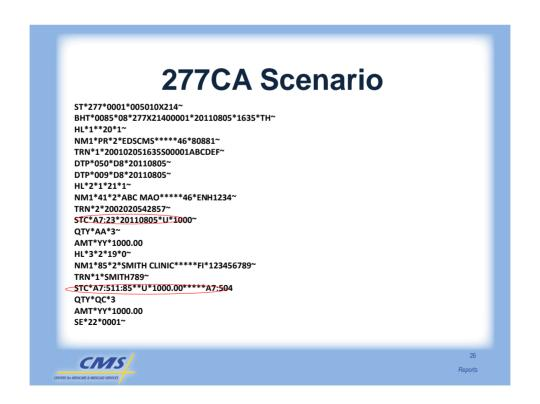
- · Resubmit rejected claims.
- Accepted claim provides the ICN assigned to the claim.
  - o REF segment,
    - -REF01=IK and
    - -REF02=ICN (unique 13-digit number)





## 

CNIS



#### 277CA Scenario - Continued

- 1. What is the value indicated on the STC segment for the Claim Status Category Code (CSCC)?
- 2. Why did the encounter reject?



Reports

### **Scenario**

What are the associated CSCC and Claim Status Code (CSC) with the rejected claims? What are the ICN numbers for the accepted claims?



### **Summary**

- Interpreted EDFES acknowledgement reports.
- Described the Encounter Data System (EDS) error codes.
- Identified Common Edits and Enhancement Modules (CEM) edits applied within EDS.



29 Reports


## **Evaluation**



Please take a moment to complete the evaluation form for the Reports module.

Your Feedback is Important! Thank you!





## **Purpose**

- Provide the compliance standards for encounter data collection.
- Establish preliminary enforcement mechanisms for encounter data collection and submission



2 Compliance

## **Learning Objectives**

- Describe HIPAA standards related to encounter data.
- Identify the encounter data compliance standards.
- Understand the enforcement of encounter data compliance measures.



ompliance

#### **HIPAA Standards**

- Improve continuity of care.
- Combat waste, fraud, and abuse.
- Improve access to care.
- Simplify the administration of health insurance.



ompliance

приапсе

#### **5010 Standard Format**

- Effective January 1, 2012, all health care claims must be submitted electronically using the ANSI X12 V5010.
  - Professional data Errata for ASC X12N 837/005010X222A1.
  - Institutional data Errata for ASC X12N 837/005010X223A2.



nnliance

## **Enforcement of Format Standards**

- Failure to comply will result in the following:
  - Data will be rejected and returned to the submitter for correction.
  - Risk adjustment payment will be adversely affected beyond the 2012 data collection year.



Compliance

## **Encounter Data Compliance Standards**

- Compliance standards will be monitored per contract ID in these areas:
  - o Timeliness of submission.
  - o Quantity (volume) of submission.
  - o Quality of submission.
  - o Accuracy of submission



. omnlianco

#### **Timeliness of Submission**

- Submission of adjudicated claims data
  - o 13 months from date of service
  - o 60% within 60 days from date of service
  - o 90% within 90 days from date of service
- Submission of chart review data.
  - o Follows the existing RAPS timeframe.



\\_\_\_\_\_

#### **Timeliness of Submission**

- Submission prior to the last day of required reporting period.
  - o Staggered submission.
- Submission of adjustment data (draft policy)
  - Within 30 days of the adjudication date for the correction and/or modification



Compliance

## **Submission Frequency**

NUMBER OF MEDICARE ENROLLEES	MINIMUM SUBMISSION FREQUENCY
Greater than 100,000	Weekly
50,000 – 100,000	Bi-weekly
Less than 50,000	Monthly



10 Compliance

## **Enforcement of Timeliness Standards**

- Non-compliance results in submissions being rejected.
- CMS will communicate additional measures as appropriate.



11 ompliance

## **Quantity of Submission**

- Volume of files submitted must align with a number of metrics based on FFS benchmarks.
- Metrics may include:
  - Submission rates.
  - Proportions of claims in select service categories, and
  - Overall volume of submission.



12 mpliance

## **Enforcement of Quantity Standards**

- CMS will apply the FFS benchmarks to compliance rates
- Benchmarks may be adjusted over time as MA encounter data is baselined
- May impact plan payment.
- Procedures for non-compliance will be developed which will feed into the CMS compliance framework.



13

## **Quality of Submission**

- All submitters must collect and submit encounter data in the 5010 format.
- Comply with federal standards for encryption, data transmission, security, and privacy
- Quality metrics will include at a minimum:
  - o Do not exceed 5% error rate
  - o Duplicate encounters.



14

### **Accuracy of Submission**

- CMS will audit submitted claims back to the MA organization and other entities' claims system.
- Encounters should link back to original claims/verifiable electronic transactions and/or paper claims and be unmodified from the original claim.
- Adjudication processes may be applied but no alternation of original claims will be accepted especially in relation to HCPCS/Revenue codes/Diagnosis data



15

# **Enforcement of Quality and Accuracy Standards**

- Failure to comply will result in CMS action, which may include a letter of noncompliance.
- Compliance activities for encounter data will be coordinated with CMS compliance policies and procedures.
- CMS to communicate additional measures in the future.



16 Compliance

### **Summary**

- Described HIPAA standards related to encounter data.
- Identified the encounter data compliance standards.
- Understood the enforcement of encounter data compliance measures.



npliance

## **Evaluation**




Please take a moment to complete the evaluation form for the Compliance module.

Your Feedback is Important! Thank you!



10

ompliance



## **Purpose**

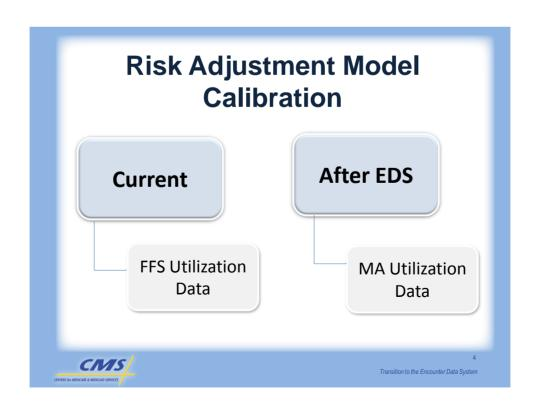
• To provide operational guidance to the industry on the transition process from Risk Adjustment Processing System (RAPS) to Encounter Data System (EDS).



### **Learning Objectives**

- Describe the implementation plan to run parallel systems.
- Identify the target roll-out dates for phase-in of the EDS and phase out of RAPS.
- Discuss the expectations for reconciliation during the transition to EDS.





### **Parallel Systems Processing**

- The purpose of Parallel Systems Processing is to:
  - o Ensure EDS functionality.
  - Validate accuracy and quality of encounter data collected.



5

Transition to the Encounter Data System

### **Target Timeline**

- The timeline for transition to the EDS will include:
  - RAPS and EDS running in parallel for a minimum of one (1) year.
  - $\circ\,$  CMS validation of EDS functionality and accuracy.
  - o Cessation of RAPS submission.



6

### Phase-In of the EDS

- Phase-in of the EDS will occur in two (2) parts:
  - Testing of the Encounter Data Front-End System (EDFES).
  - Testing of the Encounter Data Processing System (EDPS).



7

Transition to the Encounter Data System

# **Testing of the Encounter Data Processing and Pricing System**

	EDS IMPLEMENTATION TIMELINE				
	START DATE	END DATE	EVENT		
	March 30, 2011	September 05, 2011	Test Case Preparation Period		
	September 06, 2011	October 04, 2011	Front-End Testing		
	October 05, 2011	October 28, 2011	Encounter Data Processing System Test Case Preparation and Education		
	October 31, 2011	November 30, 2011	Encounter Data System Institutional and Professional Testing/certification		
	January 3, 2012	January 3, 2012	Encounter Data Institutional and Professional roll- out		



8

# **Durable Medical Equipment Processing and Pricing System**

ENCOUNTER DATA DME PROCESSING TESTING				
DATE	EVENT			
February 06, 2012	MAO front-end testing of Encounter Data DME CEDI module and Encounter Data DME Processing and Pricing system begins.			
May 07, 2012	Encounter Data DME Processing and Pricing system roll-out.			



9

Transition to the Encounter Data System

### **Roll-out of EDIPPS and EDPPPS**

**x** January 3, 2012





10

# Implementation Timeline for PACE

PACE IMPLEMENTATION TIMELINE					
EVENT	START DATE	END DATE			
Execute Encounter Data Pilot Test for PACE plans	February 15, 2012	February 28, 2012			
Completion of the EDI Agreement and Submitter ID Application	March 30, 2012	June 30, 2012			
Execute EDFES Testing	March 30, 2012	June 30, 2012			
Execute EDIPPS and EDPPPS Subsystem End-to-End Testing	July 18, 2012	September 30, 2012			
Encounter Data PACE plans roll-out	January 3, 2013	N/A			



11

Transition to the Encounter Data System

### **Phase Out of RAPS**

- Parallel processing begins January 3, 2012.
- Data should be submitted to RAPS and EDS for at least 1 year.
- To phase out, the goal is to have no impact to plan payments.



12

#### **RAPS Phase-Out Schedule**

PY	SUBMISSION DEADLINE	PAYMENT	RISK SCORE AND BENCHMARKING
2013	09/2012	Initial 01/2013	RAPS Risk Score EDS Benchmarking
	03/2013	Mid-Year 07/2013	RAPS Risk Score EDS Benchmarking
	01/2014	Reconciliation 08/2014	RAPS Risk Score EDS Benchmarking
2014	09/2013	Initial 01/2014	EDS Risk Score/RAPS
	03/2014	Mid-Year 07/2014	EDS Risk Score
	01/2015	Reconciliation 08/2015	EDS Risk Score
2015	09/2014	Initial 01/2015	EDS Risk Score
	03/2015	Mid-Year 07/2015	EDS Risk Score
	01/2016	Reconciliation 08/2016	EDS Risk Score



13

Transition to the Encounter Data System

### PY 2013 Example

For payment year 2013, Plan A submits a claim from February 2012 by February 2013 (within 13 months from the date of service) and prior to the March 2013 deadline. If the diagnosis is in the model, it will be reflected in a RAPS risk score and be used by CMS for Encounter Data Benchmarking. The RAPS risk score will appear as the July 2013 Mid-Year risk score.



14

### PY 2014 Example

For payment year 2014, Plan B submits a claim from January 2013 (the earliest possible submission month for a claim to count towards an Encounter Data risk score). Since plans have up to 13 months to submit the claim from the date of service, the claim must be submitted no later than January 2014. This claim would be captured for 2014 Mid-Year payment and be reflected in the Mid-Year risk score as an Encounter Data risk score.



15

Transition to the Encounter Data System

### PY 2014 Example

For payment year 2014, Plan C has a claim to submit from December 2013. Since plans have up to 13 months to submit the claim from the date of service, the claim must be submitted no later than January 2015. This data would be captured for 2014 final payment and reflected in the final reconciliation risk score as an Encounter Data risk score.



16

### **2012 Submission Expectations**

- Submit claims data to both RAPS and EDS.
- Comply with submission requirements of both RAPS and EDS.
- Payment is based on RAPS data.



17

Transition to the Encounter Data System

### **2012 Payment Reconciliation**

- For 2012:
  - o Based on RAPS submissions.
  - o Conducted with RAPS reports.
  - EDS reports used to ensure data elements are captured and to project risk scores.



18

### **Summary of First Year Expectations**

Expectations for Transition to EDS				
2012	2013			
<ul> <li>MAOs and other entities submit to RAPS and EDS.</li> </ul>	Further information on expectations for 2013			
<ul> <li>MAOs and other entities must comply with submission requirements of RAPS and EDS.</li> </ul>	payment year will be released at a later date.			
<ul> <li>Payment calculations and reconciliation based upon submission to RAPS.</li> </ul>				
<ul> <li>MAOs and other entities should follow the RAPS submission deadlines and sweep schedule for payment reconciliation.</li> </ul>				
CMS/	19 Transition to the Encounter Data System			



- X12 Version 5010 Standards: http://www.cms.gov/Versions5010andD0/01\_overview.a <u>sp</u>
- Proposed 5010 Institutional (837-I) and Professional (837-P) CEM and 5010 format crosswalks: http://www.cms.gov/MFFS5010D0/20 TechnicalDocum entation.asp



# Resources for Systems Transition to EDS

- TA1, 999, 277CA Report Formats: <a href="https://www.cms.gov/Versions5010andD0/downloads/A">https://www.cms.gov/Versions5010andD0/downloads/A</a> <a href="cknowledgements">cknowledgements</a> National Presentation 9-29-10 final.pdf
- The Washington Publishing Company (WPC) provides the full view of elements required for the Version 5010: <a href="http://www.wpc-edi.com/content/view/817/1">http://www.wpc-edi.com/content/view/817/1</a>



21

Transition to the Encounter Data System

### **Summary**

- RAPS and EDS will run parallel to mitigate risk to plan payments during transition to EDS.
- MAOs and other entities will continue to submit data to RAPS for at least the 2012 payment year.
- Once CMS validates EDS, RAPS will cease and submission and payment reconciliation will occur through EDS only.



22





Please take a moment to complete the evaluation form for the Transition to the Encounter Data System module.

Your Feedback is Important! Thank you!



23